Operations Management

Twelfth Edition

William J. Stevenson

Saunders College of Business
Rochester Institute of Technology





This book is dedicated to you.

OPERATIONS MANAGEMENT, TWELFTH EDITION

Published by McGraw-Hill Education, 2 Penn Plaza, New York, NY 10121. Copyright © 2015 by McGraw-Hill Education. All rights reserved. Printed in the United States of America. Previous editions © 2012, 2009, and 2007. No part of this publication may be reproduced or distributed in any form or by any means, or stored in a database or retrieval system, without the prior written consent of McGraw-Hill Education including, but not limited to, in any network or other electronic storage or transmission, or broadcast for distance learning.

Some ancillaries, including electronic and print components, may not be available to customers outside the United States.

This book is printed on acid-free paper.

1234567890DOW/DOW10987654

ISBN 978-0-07-802410-8 MHID 0-07-802410-2

Senior Vice President, Products & Markets: Kurt L. Strand

Vice President, Content Production & Technology Services: Kimberly Meriwether David

Managing Director: *Douglas Reiner*Senior Brand Manager: *Thomas Hayward*Executive Director of Development: *Ann Torbert*Senior Development Editor: *Wanda J. Zeman*Director of Digital Content: *Doug Ruby*

Digital Development Editor: Kevin Shanahan, Meg Maloney

Senior Marketing Manager: Heather A. Kazakoff Director, Content Production: Terri Schiesl Content Project Manager: Kristin Bradley Content Project Manager: Rachel Townsend

Buyer II: Debra R. Sylvester Design: Srdjan Savanovic

Cover Image: Airlines image: © Bloomberg via Getty Images; Apple store image: © FP/Getty Images;

Surgeons: © Michie Turpin/Piedmont Healthcare; Workplace image: © Jeff Gilbert/Alamy

Lead Content Licensing Specialist: Keri Johnson

Typeface: 10/12 Times New Roman Compositor: Laserwords Private Limited

Printer: R. R. Donnelley

All credits appearing on page or at the end of the book are considered to be an extension of the copyright page.

The Internet addresses listed in the text were accurate at the time of publication. The inclusion of a website does not indicate an endorsement by the authors or McGraw-Hill Education, and McGraw-Hill Education does not guarantee the accuracy of the information presented at these sites.

The McGraw-Hill Series in Operations and Decision Sciences

Operations Management

Beckman and Rosenfield, **Operations**, **Strategy: Competing in the 21st Century**, *First Edition*

Benton, Purchasing and Supply Chain Management, Second Edition

Bowersox, Closs, Cooper, and Bowersox, Supply Chain Logistics Management, Fourth Edition

Brown and Hyer, **Managing Projects:** A Team-Based Approach, First Edition

Burt, Petcavage, and Pinkerton, **Supply Management**, *Eighth Edition*

Cachon and Terwiesch, Matching Supply with Demand: An Introduction to Operations Management, *Third Edition*

Cooper and Schindler, **Business Research Methods**, *Twelfth Edition*

Finch, Interactive Models for Operations and Supply Chain Management, First Edition

Fitzsimmons, Fitzsimmons, and Bordoloi, Service Management: Operations, Strategy, Information Technology, Eighth Edition

Gehrlein, Operations Management Cases, First Edition

Harrison and Samson, **Technology Management**, *First Edition*

Hayen, SAP R/3 Enterprise Software: An Introduction, First Edition

Hill, Manufacturing Strategy: Text & Cases, *Third Edition*

Hopp, Supply Chain Science, First Edition Jacobs, Berry, Whybark, and Vollmann, Manufacturing Planning & Control for Supply Chain Management, Sixth Edition Jacobs and Chase, Operations and Supply

Management: The Core, *Third Edition*Jacobs and Chase, **Operations and Supply**Management, *Fourteenth Edition*

Jacobs and Whybark, **Why ERP?** First Edition

Larson and Gray, **Project Management:** The Managerial Process, *Sixth Edition*

Leenders, Johnson, and Flynn, **Purchasing** and **Supply Management**, *Fourteenth Edition*

Olson, Introduction to Information Systems Project Management, Second Edition

Schroeder, Goldstein, Rungtusanatham, Operations Management: Contemporary Concepts and Cases, Sixth Edition

Seppanen, Kumar, and Chandra, **Process Analysis and Improvement**, *First Edition*Simchi-Levi, Kaminsky, and Simchi-Levi, **Designing and Managing the Supply**

Chain: Concepts, Strategies, Case Studies, *Third Edition*

Sterman, Business Dynamics: Systems Thinking and Modeling for Complex World, First Edition

Stevenson, **Operations Management**, *Twelfth Edition*

Swink, Melnyk, Cooper, and Hartley, Managing Operations Across the Supply Chain, Second Edition

Thomke, Managing Product and Service Development: Text and Cases, First Edition

Ulrich and Eppinger, **Product Design and Development**, *Fourth Edition*

Zipkin, Foundations of Inventory Management, First Edition

Quantitative Methods and Management Science

Hillier and Hillier, Introduction to Management Science: A Modeling and Case Studies Approach with Spreadsheets, Fifth Edition

Stevenson and Ozgur, Introduction to Management Science with Spreadsheets, First Edition

Preface

The material in this book is intended as an introduction to the field of operations management. The topics covered include both strategic issues and practical applications. Among the topics are forecasting, product and service design, capacity planning, management of quality and quality control, inventory management, scheduling, supply chain management, and project management.

My purpose in revising this book continues to be to provide a clear presentation of the concepts, tools, and applications of the field of operations management. Operations management is evolving and growing, and I have found updating and integrating new material to be both rewarding and challenging, particularly due to the plethora of new developments in the field, while facing the practical limits on the length of the book.

This text offers a comprehensive and flexible amount of content that can be selected as appropriate for different courses and formats, including undergraduate, graduate, and executive education.

This allows instructors to select the chapters, or portions of chapters, that are most relevant for their purposes. That flexibility also extends to the choice of relative weighting of the qualitative or quantitative aspects of the material and the order in which chapters are covered because chapters do not depend on sequence. For example, some instructors cover project management early, others cover quality or lean early, etc.

As in previous editions, there are major pedagogical features designed to help students learn and understand the material. This section describes the key features of the book, the chapter elements, the supplements that are available for teaching the course, highlights of the eleventh edition, and suggested applications for classroom instruction. By providing this support, it is our hope that instructors and students will have the tools to make this learning experience a rewarding one.

What's New in This Edition

This edition has been revised to incorporate and integrate changes in the field of Operations Management, and the many suggestions for improvement received from instructors around the world who are using the text. The following are key among the revisions:

- New examples, discussion questions, and problems have been incorporated throughout.
- Some content has been rewritten or added to include current information, improve clarity and help understanding.

 New material and more emphasis have been devoted to these topics:

Service

Supply chain management

Sustainability

Step-by-step problem solving

- Throughout the text, there are new, updated readings, and photos to provide students with a motivating view of the critical importance of operations management today.
- Connect Plus for Operations Management is now available with LearnSmart, McGraw-Hill's adaptive learning component. LearnSmart provides assignable modules that help students master core concepts and come to class better prepared.

Acknowledgments

I want to thank the many contributors to this edition. Reviewers and adopters of the text have provided a "continuously improving" wealth of ideas and suggestions. It is encouraging to me as an author. I hope all reviewers and readers will know their suggestions were valuable, were carefully considered, and are sincerely appreciated. The list includes post-publication reviewers.

Robert Aboolian, California State University— San Marcos

Pamela Barnes, Kansas State University

Greg Bier, University of Missouri

Gary Black, University of Southern Indiana

Jeff Brand, Marquette University

Cenk Caliskan, Utah Valley University

Cem Canel, University of North Carolina—Wilmington

Jen-Yi Chen, Cleveland State University

Robert Clark, Stony Brook University

Dinesh Dave, Appalachian State University

Abdelghani Elimam, San Francisco State

Kurt Engemann, Iona College

Michael Fathi, Georgia Southwestern State

Warren Fisher, Stephen F. Austin State University

Gene Fliedner, Oakland University

Theodore Glickman, George Washington University

Haresh Gurnani, University of Miami

Johnny Ho, Columbus State University

Ron Hoffman, Greenville Technical College

viii Preface

Lisa Houts, California State University—Fresno
Stella Hua, Western Washington University
Neil Hunt, Suffolk University
Faizul Huq, Ohio University
Richard Jerz, St. Ambrose University
George Kenyon, Lamar University
Casey Kleindienst, California State University—Fullerton
John Kros, East Carolina University
Anita Lee-Post, University of Kentucky
Nancy Levenburg, Grand Valley State University
F. Edward Ziegler, Kent State University

Other contributors include accuracy checkers: Gary Black, University of Southern Indiana, Michael Godfrey, University of Wisconsin at Oshkosh, and Richard White, University of North Texas; Test Bank: Alan Cannon, University of Texas at Arlington; PowerPoints: David Cook, Old Dominion University; Data Sets: Mehdi Kaighobadi, Florida Atlantic University; Excel Templates and ScreenCam tutorials: Lee Tangedahl, University of Montana; Instructors Manual: Michael Godfrey.

Special thanks goes out to Larry White, Eastern Illinois University, who helped revise, design, and develop interactive content in *Connect*® *Operations Management* for this edition:

Finally I would like to thank all the people at McGraw-Hill/Irwin for their efforts and support. It is always a pleasure to work with such a professional and competent group of people. Special thanks go to Thomas Hayward, Senior Brand Manager; Wanda Zeman, Senior Development Editor; Kristin Bradley, Project Manager; Debra Sylvester, Buyer; Heather Kazakoff, Senior Marketing Manager; Srdjan Savanovic, Designer; Rachel Townsend, Content Project Manager; Keri Johnson, Senior Photo Research Coordinator, and many others who worked "behind the scenes."

I would also like to thank the many reviewers of previous editions for their contributions. Vikas Agrawal, Fayetteville State University; Bahram Alidaee, University of Mississippi; Ardavan Asef-Faziri, California State University at Northridge; Prabir Bagchi, George Washington State University; Gordon F. Bagot, California State University at Los Angeles; Ravi Behara, Florida Atlantic University; Michael Bendixen, Nova Southeastern; Ednilson Bernardes, Georgia Southern University; Prashanth N. Bharadwaj, Indiana University of Pennsylvania; Greg Bier, University of Missouri at Columbia; Joseph Biggs, Cal Poly State University; Kimball Bullington, Middle Tennessee State University; Alan Cannon, University of Texas at Arlington; Injazz Chen, Cleveland State University; Alan Chow, University of Southern Alabama at Mobile; Chrwan-Jyh, Oklahoma State University; Chen Chung, University of Kentucky; Robert Clark, Stony Brook University; Loretta Cochran, Arkansas Tech University; Lewis Coopersmith, Rider University; Richard Crandall, Appalachian State University; Dinesh Dave, Appalachian State University; Scott Dellana, East Carolina University; Kathy Dhanda, DePaul University; Xin Ding, University of Utah; Ellen Dumond, California State University at Fullerton; Richard Ehrhardt, University of North Carolina at Greensboro; Kurt Engemann, Iona College; Diane Ervin, DeVry University; Farzaneh Fazel, Illinois State University; Wanda Fennell, University of Mississippi at Hattiesburg; Joy Field, Boston College; Warren Fisher, Stephen F. Austin State University; Lillian Fok, University of New Orleans; Charles Foley, Columbus State Community College; Matthew W. Ford, Northern Kentucky University; Phillip C. Fry, Boise State University; Charles A. Gates Jr., Aurora University; Tom Gattiker, Boise State University; Damodar Golhar, Western Michigan University; Robert Graham, Jacksonville State University; Angappa Gunasekaran, University of Massachusetts at Dartmouth; Haresh Gurnani, University of Miami; Terry Harrison, Penn State University; Vishwanath Hegde, California State University at East Bay; Craig Hill, Georgia State University; Jim Ho, University of Illinois at Chicago; Seong Hyun Nam, University of North Dakota; Jonatan Jelen, Mercy College; Prafulla Joglekar, LaSalle University; Vijay Kannan, Utah State University; Sunder Kekre, Carnegie-Mellon University; Jim Keyes, University of Wisconsin at Stout; Seung-Lae Kim, Drexel University; Beate Klingenberg, Marist College; John Kros, East Carolina University; Vinod Lall, Minnesota State University at Moorhead; Kenneth Lawrence, New Jersey Institute of Technology; Jooh Lee, Rowan University; Anita Lee-Post, University of Kentucky; Karen Lewis, University of Mississippi; Bingguang Li, Albany State University; Cheng Li, California State University at Los Angeles; Maureen P. Lojo, California State University at Sacramento; F. Victor Lu, St. John's University; Janet Lyons, Utah State University; James Maddox, Friends University; Gita Mathur, San Jose State University; Mark McComb, Mississippi College; George Mechling, Western Carolina University; Scott Metlen, University of Idaho; Douglas Micklich, Illinois State University; Ajay Mishra, SUNY at Binghamton; Scott S. Morris, Southern Nazarene University; Philip F. Musa, University of Alabama at Birmingham; Roy Nersesian, Monmouth University; Jeffrey Ohlmann, University of Iowa at Iowa City; John Olson, University of St. Thomas; Ozgur Ozluk, San Francisco State University; Kenneth Paetsch, Cleveland State University; Taeho Park, San Jose State University; Allison Pearson, Mississippi State University; Patrick Penfield, Syracuse University; Steve Peng, California State University at Hayward; Richard Peschke, Minnesota State University at Moorhead; Andru Peters, San Jose State University; Charles Phillips, Mississippi State University; Frank Pianki, Anderson University; Sharma Pillutla, Towson University; Zinovy Radovilsky, California State University at Hayward; Stephen A. Raper, University of Missouri at Rolla; Pedro Reyes, Baylor University; Buddhadev Roychoudhury, Minnesota State University

Preface ix

at Mankato; Narendra Rustagi, Howard University; Herb Schiller, Stony Brook University; Dean T. Scott, DeVry University; Scott J. Seipel, Middle Tennessee State University; Raj Selladurai, Indiana University; Kaushic Sengupta, Hofstra University; Kenneth Shaw, Oregon State University; Dooyoung Shin, Minnesota State University at Mankato; Michael Shurden, Lander University; Raymond E. Simko, Myers University; John Simon, Governors State University; Jake Simons, Georgia Southern University; Charles Smith, Virginia Commonwealth University; Kenneth Solheim, DeVry University; Young Son, Bernard M. Baruch College; Victor Sower, Sam Houston State University; Jeremy Stafford, University of North Alabama; Donna Stewart, University of Wisconsin at Stout; Dothang Truong, Fayetteville State University; Mike Umble, Baylor University; Javad Varzandeh, California State University

at San Bernardino; Timothy Vaughan, University of Wisconsin at Eau Claire; Emre Veral, Baruch College; Mark Vroblefski, University of Arizona; Gustavo Vulcano, New York University; Walter Wallace, Georgia State University; James Walters, Ball State University; John Wang, Montclair State University; Tekle Wanorie, Northwest Missouri State University; Jerry Wei, University of Notre Dame; Michael Whittenberg, University of Texas; Geoff Willis, University of Central Oklahoma; Pamela Zelbst, Sam Houston State University; Jiawei Zhang, NYU; Zhenying Zhao, University of Maryland; Yong-Pin Zhou, University of Washington.

William J. Stevenson

Walkthrough

MAJOR STUDY AND LEARNING FEATURES

A number of key features in this text have been specifically designed to help introductory students learn, understand, and apply Operations concepts and problem-solving techniques.

Examples with Solutions

Throughout the text, wherever a quantitative or analytic technique is introduced, an example is included to illustrate the application of that technique. These are designed to be easy to follow.

Sales of new houses and three-month lagged unemployment are shown in the following table. Determine if unemployment levels can be used to predict demand for new houses and, if so, derive a predictive equation.

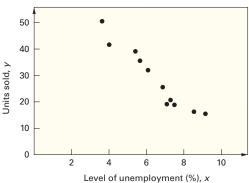
| Period | 1 | 2 | 3 | 4 | 5 | 6 | 7 | 8 | 9 | 10 | 11 |
|-------------------------------------|-----|-----|-----|-----|-----|-----|-----|-----|-----|-----|-----|
| Units sold | 20 | 41 | 17 | 35 | 25 | 31 | 38 | 50 | 15 | 19 | 14 |
| Unemployment % (three-month lag) | 7.2 | 4.0 | 7.3 | 5.5 | 6.8 | 6.0 | 5.4 | 3.6 | 8.4 | 7.0 | 9.0 |

EXAMPLE 10

excel

mhhe.com/stevenson12e

 Plot the data to see if a linear model seems reasonable. In this case, a linear model seems appropriate for the range of the data.



2. Check the correlation coefficient to confirm that it is not close to zero using the Web site template, and then obtain the regression equation:

$$r = -.966$$

This is a fairly high negative correlation. The regression equation is

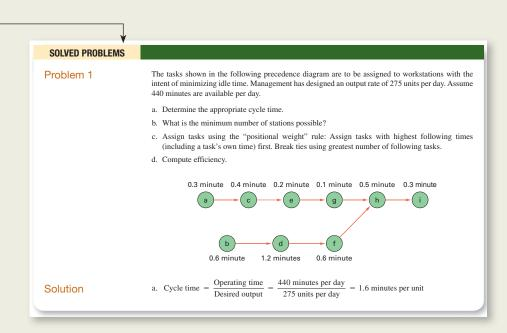
$$y = 71.85 - 6.91x$$

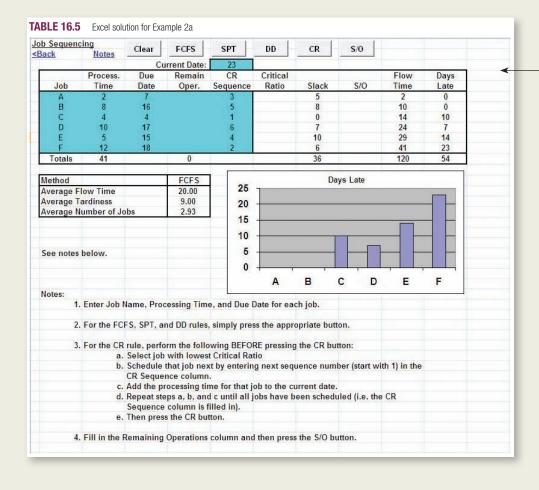
Note that the equation pertains only to unemployment levels in the range 3.6 to 9.0, because sample observations covered only that range.

SOLUTION

Solved Problems

At the end of chapters and chapter supplements, "solved problems" are provided to illustrate problem solving and the core concepts in the chapter. These have been carefully prepared to help students understand the steps involved in solving different types of problems. The Excel logo indicates that a spreadsheet is available on the text's Web site, to help solve the problem.





Excel Spreadsheet Solutions

Where applicable, the examples and solved problems include screen shots of a spreadsheet solution. Many of these were taken from the Excel templates, which are on the text's website. Templates are programmed to be fully functional in Excel 2013 and earlier.

CHAPTER ELEMENTS

Within each chapter, you will find the following elements that are designed to facilitate study and learning. All of these have been carefully developed over many editions and have proven to be successful.

Chapter Outlines

Every chapter and supplement includes an outline of the topics covered.



Product and Service Design

CHAPTER OUTLINE

- 4.1 Introduction 136
- 4.3 Legal and Ethical Considerations, 141
- 4.4 Human Factors, 142 4.5 Cultural Factors, 143
- 4.16 Global Product and Service Design, 143
 4.7 Environmental Factors:
 Sustainability, 144
 Cradie-to-Grave Assessment, 144
 End-of-Life Programs, 144
 The Three Rs: Reduce, Reuse, Recycle, 144 Reduce: Value Analysis, 145
- Recycle, 146
 4.8 Other Design Considerations 149 Strategies for Product or Service Life Stages, 149 Degree of Standardization, 151 Designing for Mass Customization, 151
- Robust Design, 154
 Degree of Newness, 155
 Quality Function Deployment, 155
 The Kano Model, 158 4.6 Global Product and Service Design, 143
 4.9 Phases in Product Design and
 - Designing for Production, 160
 Concurrent Engineering, 160
 Computer-Aided Design, 160
 - Development, 159
- Component Commonality, 162 4.11 Service Design, 162
- Overview of Service Design, 163 Differences between Service Design and Product Design, 163 Phases in the Service Design Process, 164 Service Blueprinting, 164 Characteristics of Well-Designed Service Systems, 165
- Challenges of Service Design, 166 Guidelines for Successful Service Design, 166
- Operations Tour: High Acres Landfill, 170

LEARNING OBJECTIVES After completing this chapter, you should be able to:

- L04.3 Name the key questions of product and service design.
- LO4.4 Identify some reasons for design or redesign.

- L04.8 Explain the phrase "the 3 Rs."

 L04.9 Briefly describe the phases in product design and develor

 L04.10 Discuss several key issues in product or service design.
- LO4.11 Discuss the two key issues in service design.
- L04.12 List the characteristics of well-designed service system:



The essence of a business organization is the products and services it offers, and every aspect

The essence of a business organization is the products and services it offers, and every aspect of the organization and its supply chain are structured around those products and services. Organizations that have well-designed products or services are more likely to realize their goals than those with poorly designed products or services. Hence, organizations have a structure of product and service design. Product or service design should be closely tell or the organization is strategy. It is a major factor in cost, quality, time-to-market, customer satisfaction, and competitive advantage. Consequently, marketing, finance, operations, accounting, IT, and HR need to be involved. Demand forecasts and projected costs are important, as is the expected impact on the supply chain. It is significant to note that an important cause of operations failures can be traced to faulty design. Designs that have not been well thought out, or incorrectly implementact, or instructions for assembly or usage that are wrong or unclear, can be the cause of product and service failures, leading to lawsuits, injuries and deaths, product recalls, and damaged reputations.

The introduction of new products or services, or changes to product or service designs, can have impacts throughout the organization and the entire supply chain. Some processes may change very little, while others may have to change considerably in terms of what they do or how and when they do it. New processes may have to be added, and some current suppliers and distributors may no longer be an appropriate fit. Moreover, it is necessary to take into account projected impact on demand as well as financial, marketing, and distributors may not one of the potential flow videspread effects, taking a "hig picture" systems approach early and throughout the design or redesign process is imperative to reduce the chance of missing some implications and costs, and of understand the time it will take. Likewise, input from engineering, operations, marketing, finance, accounting, an

Learning Objectives

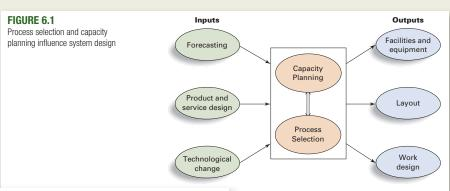
Every chapter and supplement lists the learning objectives to achieve when studying the chapter material. The learning objectives are also included next to the specific material in the margins of the text.

Opening Vignettes

Each chapter opens with an introduction to the important operations topics covered in the chapter. This enables students to see the relevance of operations management in order to actively engage in learning the material.

Figures and Photos

The text includes photographs and graphic illustrations to support student learning and provide interest and motivation. Approximately 100 carefully selected photos highlight the twelfth edition. The photos illustrate applications of operations and supply chain concepts in many successful companies. More than 400 graphic illustrations, more than any other text in the field, are included and all are color coded with pedagogical consistency to assist students in understanding concepts.





Icons

Icons are included in the text, to point out relevant applications in a discussion or concept. These include: Excel icons _____ to point out Excel applications; and ScreenCam Tutorial icons ____ to link to the tutorials on the text's website.





5.12 OPERATIONS STRATEGY

The strategic implications of capacity decisions can be enormous, impacting all areas of the organization. From an operations management standpoint, capacity decisions establish a set of conditions within which operations will be required to function. Hence, it is extremely important to include input from operations management people in making capacity decisions.

Flexibility can be a key issue in capacity decisions, although flexibility is not always an option, particularly in capital-intensive industries. However, where possible, flexibility allows an organization to be agile—that is, responsive to changes in the marketplace. Also, it reduces to a certain extent the dependence on long-range forecasts to accurately predict demand. And flexibility makes it easier for organizations to take advantage of technological and other innovations. Maintaining excess capacity (a capacity cushion) may provide a degree of flexibility, albeit at added cost.

Some organizations use a strategy of maintaining a capacity cushion for the purpose of blocking entry into the market by new competitors. The excess capacity enables them to produce at costs lower than what new competitors can. However, such a strategy means higher-than-necessary unit costs, and it makes it more difficult to cut back if demand slows, or to shift to new product or service offerings.

Efficiency improvements and utilization improvements can provide capacity increases. Such improvements can be achieved by streamlining operations and reducing waste. The chapter on lean operations describes ways for achieving those improvements.

Bottleneck management can be a way to increase effective capacity, by scheduling non-bottleneck operations to achieve maximum utilization of bottleneck operations.

In cases where capacity expansion will be undertaken, there are two strategies for determining the timing and degree of capacity expansion. One is the *expand-early* strategy (i.e., before demand materializes). The intent might be to achieve economies of scale, to expand market share, or to preempt competitors from expanding. The risks of this strategy include an oversupply that would drive prices down, and underutilized equipment that would result in higher unit costs.

The other approach is the *wait-and-see strateg* materializes, perhaps incrementally). Its advantag to more accurate matching of supply and demand, are loss of market share and the inability to meet do

Readings

Readings highlight important real-world applications, provide examples of production/operations issues, and offer further elaboration of the text material. They also provide a basis for classroom discussion and generate interest in the subject matter. Many of the end-of-chapter readings include assignment questions.

Operations Strategies

An Operations Strategy section is included at the ends of most chapters. These sections discuss how the chapters' concepts can be applied and how they impact the operations of a company.

Dutch Boy Brushes Up Its Paints

Sherwin-Williams' Dutch Boy Group has put a revolutionary spin on wall/house painting with its new square-shaped Twist & Pour™ paint-delivery container for the Dirt Fighter interior latex paint line. The four-piece square container could be the first major change in how house paint is packaged in decades. Lightweight but sturdy, the Twist & Pour "bucket" is packed with so many conveniences, it's next to impossible to mess up a painting project.

Winning Best of Show in an AmeriStar packaging competition sponsored by the Institute of Packaging Professionals, the exclusive, all-plastic paint container stands almost 7% in. tall and holds 126 oz., a bit less than 1 gal. Rust-resistant and moisture-resistant, the plastic bucket gives users a new way to mix, brush, and store paint.

A hollow handle on one side makes it comfortable to pour and [carry]. A convenient, snap-in pour spout neatly pours paint into a tray with no dripping but can be removed if desired, to allow a wide brush to be dipped into the 534-in.-dia. mouth. Capping the container is a large, twist-off lid that requires no tools to open or close. Molded with two lugs for a snug-finger-tight closing, the threaded cap provides a tight seal to extend the shelf life of unused paint.

While the lid requires no tools to access, the snap-off carry bail is assembled on the container in a "locked-down position" and can be pulled up after purchase for toting or hanging on a ladder. Large, nearly 4½-in.-tall label panels allow glossy front and back labels printed and UV-coated to wrap around the can's rounded corners, for an impressive display.

Jim MacDonald, co-designer of the Twist & Pour and a packaging engineer at Cleveland-based Sherwin-Williams, tells *Packaging Digest* that the space-efficient, square shape is easier to ship and for retailers to stack in stores. It can also be nested, courtesy of a recess in the bottom that mates with the lid's top ring. "The new design allows for one additional shelf facing on an eight-foot rack or shelf area."



The labels are applied automatically, quite a feat, considering their complexity, size, and the hollow handle they likely encounter during application. MacDonald admits, "Label application was a challenge. We had to modify the bottle several times to accommodate the labeling machinery available."

Source: "Dutch Boy Brushes Up Its Paints," *Packaging Digest*, October 2002 Copyright © 2002 Reed Business Information. Used with permission.

END-OF-CHAPTER RESOURCES

KEY POINTS

TAKING STOCK

CRITICAL

THINKING

EXERCISES

For student study and review, the following items are provided at the end of each chapter or chapter supplement.

Demand forecasts are essential inputs for many business decisions; they help managers decide how much supply or capacity will be needed to match expected demand, both within the organization and —

- Because of random variations in demand, it is likely that the forecast will not be perfect, so managers need to be prepared to deal with forecast errors.
- Other, nonrandom factors might also be present, so it is necessary to monitor forecast errors to check for nonrandom patterns in forecast errors.
- 4. It is important to choose a forecasting technique that is cost-effective and one that minimizes forecast

Taking Stock and Critical Thinking Exercises

in the supply chain.

These activities encourage analytical thinking and help broaden conceptual understanding. A question related to ethics is included in the Critical Thinking Exercises.

This item appears at the end of each chapter. It is intended to focus your attention on three key issues for business organizations in general, and operations management in particular. Those issues are trade-off decisions, collaboration among various functional areas of the organization, and the impact of technology. You will see three or more questions relating to these issues. Here is the first set of questions:

- What are trade-offs? Why is careful consideration of trade-offs important in decision making?
- 2. Why is it important for the various functional areas of a business organization to collaborate?
- 3. In what general ways does technology have an impact on operations management decision making?

This item also will appear in every chapter. It allows you to critically apply information you learned in the chapter to a practical situation. Here is the first set of exercises:

1. Many organizations offer a combination of goods and services to their customers. As you learned in

- Many organizations ofter a combination of goods and services to their customers. As you learned it this chapter, there are some key differences between production of goods and delivery of services. What are the implications of these differences relative to managing operations?
- 2. Why is it important to match supply and demand? If a manager believes that supply and demand will not be equal, what actions could the manager take to increase the probability of achieving a match?
- One way that organizations compete is through technological innovation. However, there can be downsides for both the organization and the consumer. Explain.

Summaries

Chapters contain summaries that provide an overview of the material covered.

Key Points

The key points of the chapter are emphasized.

Key Terms

Key terms are highlighted in the text and then repeated in the margin with brief definitions for emphasis. They are listed at the end of each chapter (along with page references) to aid in reviewing.

Discussion and Review Questions

Each chapter and each supplement have a list of discussion and review questions. These precede the problem sets and are intended to serve as a student self-review or as class discussion starters.

Problem Sets

Each chapter includes a set of problems for assignment. The problems have been refined over many editions and are intended to be challenging but doable for students. Short answers to most of the problems are included in Appendix A so that students can check their understanding and see immediately how they are progressing.

PROBLEMS

- 1. Determine the utilization and the efficiency for each of these situations:
- a. A loan processing operation that processes an average of 7 loans per day. The operation has a design capacity of 10 loans per day and an effective capacity of 8 loans per day.
- A furnace repair team that services an average of four furnaces a day if the design capacity is six furnaces a day and the effective capacity is five furnaces a day.
- c. Would you say that systems that have higher efficiency ratios than other systems will always have higher utilization ratios than those other systems? Explain.
- In a job shop, effective capacity is only 50 percent of design capacity, and actual output is 80 percent of effective output. What design capacity would be needed to achieve an actual output of eight jobs per week?
- 3. A producer of pottery is considering the addition of a new plant to absorb the backlog of demand that now exists. The primary location being considered will have fixed costs of \$9,200 per month and variable costs of 70 cents per unit produced. Each item is sold to retailers at a price that averages 90 cents.
 - a. What volume per month is required in order to break even?
- b. What profit would be realized on a monthly volume of 61,000 units? 87,000 units?
- c. What volume is needed to obtain a profit of \$16,000 per month?
- d. What volume is needed to provide a revenue of \$23,000 per month?

Operations Tours

These provide a simple "walkthrough" of an operation for students, describing the company, its product or service, and its process of managing operations. Companies featured include Wegmans Food Markets, Morton Salt, Stickley Furniture, and Boeing.

Bruegger's Bagel Bakery

OPERATIONS TOUR

Bruegger's Bagel Bakery makes and sells a variety of bagels, including plain, onion, poppyseed, and cinnamon raisin, as well as assorted flavors of cream cheese. Bagels are the major source of revenue for the company.

The bagel business is a \$3 billion industry. Bagels are very popular with consumers. Not only are they relatively low in fat, they are filling, and they taste good! Investors like the bagel industry because it can be highly profitable: it only costs about \$.10 to make a bagel, and they can be sold for \$.50 each or more. Although some bagel companies have done poorly in recent years, due mainly to poor management, Bruegger's business is booming; it is number one nationally, with over 450 shops that sell bagels, coffee, and bagel sandwiches for takeout or on-premise consumption. Many stores in the Bruegger's chain generate an average of \$500,000 in sales annually.

Production of bagels is done in batches, according to flavor, with

output at each step in the process. At the stores, employees are instructed to watch for deformed

bagels and to remove them when they find them. (Deformed bagels are returned to a processing plant where they are sliced into bagel chips, packaged, and then taken back to the stores for sale, thereby reducing the scrap rate.) Employees who work in the stores are carefully chosen and then trained so that they are competent to operate the necessary equipment in the stores and to provide the desired level of service to customers.

The company operates with minimal inventories of raw materials and inventories of partially completed bagels at the plant and very little inventory of bagels at the stores. One reason for this is to maintain a high degree of freshness in the final product by continually supplying fresh product to the stores. A second reason is to keep costs down; minimal inventories mean less space is needed for storage.

Harvey Industries

CASE

Background

Harvey Industries, a Wisconsin company, specializes in the assembly of highpressure washer systems and in the sale of repair parts for these systems. The products range from small portable high-pressure washers to large industrial installations for snow removal from vehicles stored outdoors during the winter months. Typical uses for high-pressure water cleaning include:

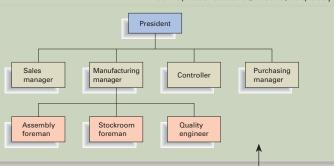
Building maintenance Engines Lift trucks Swimming pools

Automobiles

Airplanes
Barns
Ice cream plants
Machinery

Industrial customers include General Motors, Ford, Chrysler, Delta Airlines, United Parcel Service, and Shell Oil Company.

Although the industrial applications are a significant part of its sales, Harvey Industries is primarily an assembler of equipment for coin operated self-service car wash systems. The typical car wash is of concrete block construction with an equipment room in the center, flanked on either side by a number of bays. The cars are driven into the bays where the owner can wash and wax the car, utilizing high-pressure hot water and liquid wax. A dollar bill changer is available to provide change for the use of the equipment and the purchase of various products from dispensers. The products include towels, tire cleaner, and upholstery cleaner.



ons

ger's maintains relatively little inventory at either its plants retail stores. List the benefits and risks of this policy. y is very important to Bruegger's.

at features of bagels do customers look at to judge their

Cases

The text includes short cases. The cases were selected to provide a broader, more integrated thinking opportunity for students without taking a full case approach.

INSTRUCTOR RESOURCES

Online Learning Center (OLC) www.mhhe.com/stevenson12e

The Online Learning Center provides complete materials for study and review. At this book's website, instructors have access to teaching supports such as electronic files of the ancillary materials: Solutions Manual, Instructor's Manual, test bank, PowerPoint Lecture Slides, Digital Image Library, and Excel Lecture scripts.

Instructor's Manual. Prepared by Michael Godfrey, University of Wisconsin-Oshkosh, with contributions from William J. Stevenson, this manual includes teaching notes, chapter overview, an outline for each chapter, and solutions to the problems in the text.

Test Bank. Prepared by the Alan Cannon, University of Texas-Arlington, the Test Bank includes over 2,000 true/false, multiple-choice, and discussion questions/problems at varying levels of difficulty.

EZ Test Online. All test bank questions are available in EZ Test Online, a flexible electronic testing program. The answers to all questions are given, along with a rating of the level of difficulty, chapter learning objective met, Bloom's taxonomy question type, and the AACSB knowledge category.



PowerPoint Lecture Slides. Prepared by David Cook, Old Dominion University, the PowerPoint slides draw on the highlights of each chapter and provide an opportunity for the instructor to emphasize the key concepts in class discussions.

Digital Image Library. All the figures in the book are included for insertion in PowerPoint slides or for class discussion.

Excel Lecture Scripts. Prepared by Lee Tangedahl, University of Montana, the scripts provide suggestions on using Excel and the Excel templates in class.

Operations Management Video Series

The operations management video series, free to text adopters, includes professionally developed videos showing students applications of key manufacturing and service topics in real companies. Each segment includes on-site or plant footage, interviews with company managers, and focused presentations of OM applications in use to help the companies gain competitive advantage. Companies such as Zappos, FedEx, Subaru, Disney, BP, Chase Bank, DHL, Louisville Slugger, McDonald's, Noodles & Company, and Honda are featured.

STUDENT RESOURCES

Online Learning Center (OLC) www.mhhe.com/stevenson12e

Students have access to study materials created specifically for the text.

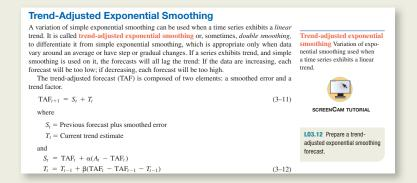
- Quizzes—self-grading to assess knowledge of the material.
- PowerPoint Slides—give an overview of the chapter content.
- Excel Data Files—import into Excel for quick calculation and analysis.
- Study Outlines—provide a framework for taking notes.
- Screencam Tutorials—describe how to solve problems in the text (see below).

- Excel Templates—provide a handy Excel-based tool for solving problems in the text (see below).
- And more . . .



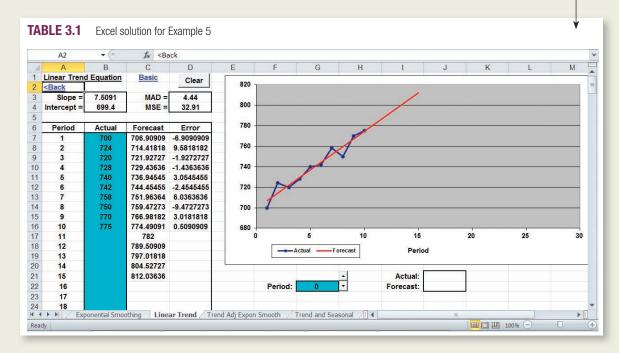
ScreenCam Tutorials

These screen "movies" and voiceover tutorials explain key chapter content, using Excel and other software platforms.



Excel Templates

Templates created by Lee Tangedahl, University of Montana, are included on the OLC. The templates, over 70 total, include dynamically linked graphics and variable controls. They allow you to solve a number of problems in the text or additional problems. All templates have been revised to allow formatting of all cells, hiding rows or columns, and entering data or calculations in blank cells. Many ofthe templates have been expanded to accommodate solving larger problems and cases.



CourseSmart (ISBN: 0077640403)

CourseSmart is a convenient way to find and buy eTextbooks. At CourseSmart you can save up to 60 percent off the cost of a print textbook, reduce your impact on the environment, and gain access to powerful Web tools for learning. CourseSmart has the largest selection of eTextbooks available anywhere, offering thousands of the most commonly adopted textbooks from a wide variety of higher education publishers. CourseSmart eTextbooks are available in one standard online reader with full text search, notes and highlighting, and e-mail tools for sharing notes between classmates. Visit www.CourseSmart.com for more information.

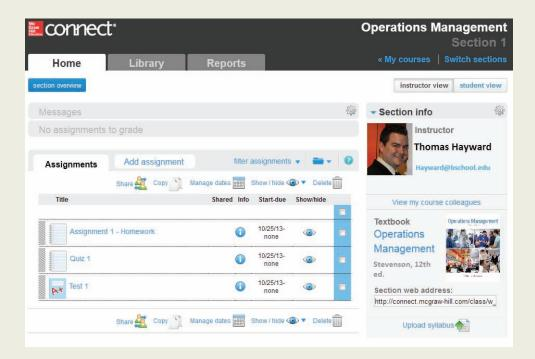


E-LEARNING AND ASSESSMENT

McGraw-Hill Connect® Operations Management

McGraw-Hill Connect® Operations Management is an online assignment and assessment solution that connects students with the tools and resources they'll need to achieve success through faster learning, higher retention, and more efficient studying. It provides instructors with tools to quickly pick content and assignments according to the topics they want to emphasize.

Online Assignments. Connect Operations Management helps students learn more efficiently by providing practice material and feedback when they are needed. Connect grades homework automatically and provides feedback on any questions that students may have missed.



Integration of Excel Data Sets. A convenient feature is the inclusion of an Excel data file link in many problems using data files in their calculation. The link allows students to easily launch into Excel, work the problem, and return to *Connect* to key in the answer.



Student Resource Library. The *Connect Business Statistics* Student Library is the place for students to access additional resources. The Student Library provides quick access to recorded lectures, practice materials, eBooks, and more.



Guided Examples. These narrated video walkthroughs provide students with step-by-step guidelines for solving problems similar to those contained in the text. The student is given personalized instruction on how to solve a problem by applying the concepts presented in the chapter. The narrated voiceover shows the steps to take to work through an exercise. Students can go through each example multiple times if needed.

ELEARNSMART

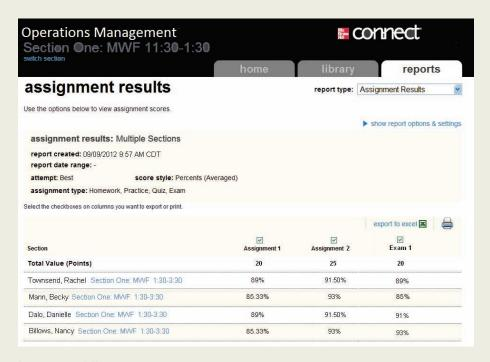
LearnSmart. LearnSmart adaptive self-study technology with *Connect Operations Management* helps students make the best use of their study time. LearnSmart provides a seamless combination of practice, assessment, and remediation for every concept in the textbook. LearnSmart's intelligent software adapts to students by supplying questions on a new concept when students are ready to learn it. With LearnSmart students will spend less time on topics they understand and instead focus on the topics they need to master.

Simple Assignment Management and Smart Grading. When it comes to studying, time is precious. *Connect Operations Management* helps students learn more efficiently by providing feedback and practice material when they need it, where they need it. When it comes to teaching, your time also is precious. The grading function enables you to:

- Have assignments scored automatically, giving students immediate feedback on their work and side-by-side comparisons with correct answers.
- Access and review each response; manually change grades or leave comments for students to review.

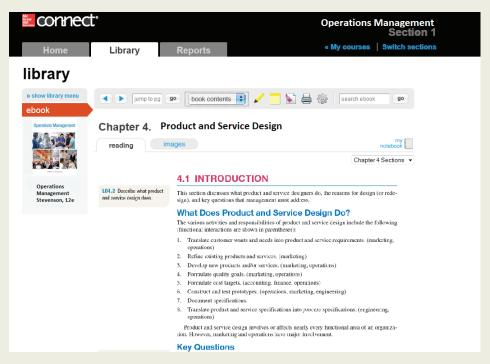
Student Reporting. *Connect Operations Management* keeps instructors informed about how each student, section, and class is performing, allowing for more productive use of lecture and office hours. The progress-tracking function enables you to:

- View scored work immediately (Add Assignment Results Screen) and track individual or group performance with assignment and grade reports.
- Access an instant view of student or class performance relative to learning objectives.
- Collect data and generate reports required by many accreditation organizations, such as AACSB.



Instructor Library. The *Connect Operations Management* Instructor Library is your repository for additional resources to improve student engagement in and out of class. You can select and use any asset that enhances your lecture. The *Connect Business Statistics* Instructor Library includes:

- eBook
- · PowerPoint presentations



- Test Bank
- · Instructor's Manual
- Digital Image Library



Connect® Plus Operations Management includes a seamless integration of an eBook and Connect Operations Management with rich functionality integrated into the product.

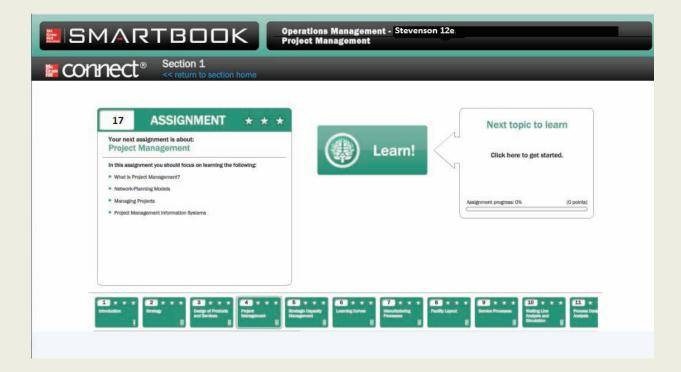
Integrated Media-Rich eBook. An integrated media-rich eBook allows students to access media in context with each chapter. Students can highlight, take notes, and access shared instructor highlights/notes to learn the course material.

Dynamic Links. Dynamic links between the problems or questions you assign to your students and the location in the eBook where that problem or question is covered.

Powerful Search Function. A powerful search function to pinpoint and connect key concepts in a snap. This state-of-the-art, thoroughly tested system supports you in preparing students for the world that awaits. For more information about *Connect*, go to www. mcgrawhillconnect.com or contact your local McGraw-Hill sales representative.

SmartBook SmartBook is the first and only adaptive reading experience avaible today. SmartBook changes reading from a passive and linear experience, to an engaging and dynamic one, in which students are more likely to master and retain important concepts, coming to class better prepared. Valuable reports provide instructors insight as to how students are progressing through textbook content, and are useful for shaping in-class time or assessment.

This revolutionary technology suite is available only from McGraw-Hill Education. To learn more, go to **http://learnsmartadvantage.com/** or contact your representative for a demo.



Tegrity Campus: Lectures 24/7

Tegrity Campus is a service that makes class time available 24/7 by automatically capturing every lecture in a searchable format for students to review when they study and complete assignments. With a simple one-click start-and-stop process, you capture all computer screens and corresponding audio. Students can replay any part of any class with easy-to-use browser-based viewing on a PC or Mac.

Educators know that the more students can see, hear, and experience class resources, the better they learn. In fact, studies prove it. With *Tegrity Campus*, students quickly recall key moments by using *Tegrity Campus*'s unique search feature. This search helps students efficiently find what they need, when they need it, across an entire semester of class recordings. Help turn all your students' study time into learning moments immediately supported by your lecture. To learn more about *Tegrity*, watch a two-minute Flash demo at http://tegritycampus.mhhe.com.



The Best of Both Worl

Graw Gegrity

Online Course Management

No matter what online course management system you use (WebCT, BlackBoard, or eCollege), we have a course content ePack available for your course. Our new ePacks are specifically designed to make it easy for students to navigate and access content online. For help, our online Digital Learning Consultants are ready to assist you with your online course needs. They provide training and will answer any questions you have throughout the life of your adoption. McGraw-Hill Higher Education and Blackboard have teamed up. What does this mean for you?

- 1. **Single sign-on.** Now you and your students can access McGraw-Hill's Connect and Create right from within your Blackboard course—all with one single sign-on.
- 2. Deep integration of content and tools. You get a single sign-on with Connect and Create, and you also get integration of McGraw-Hill content and content engines right into Blackboard. Whether you're choosing a book for your course or building Connect assignments, all the tools you need are right where you want them—inside of Blackboard.
- 3. **One gradebook.** Keeping several gradebooks and manually synchronizing grades into Blackboard is no longer necessary. When a student completes an integrated Connect assignment, the grade for that assignment automatically (and instantly) feeds your Blackboard grade center.
- 4. A solution for everyone. Whether your institution is already using Blackboard or you just want to try Blackboard on your own, we have a solution for you. McGraw-Hill and Blackboard can now offer you easy access to industry-leading technology and content, whether your campus hosts it, or we do. Be sure to ask your local McGraw-Hill representative for details.

McGraw-Hill Create™



The future of custom publishing is here. McGraw-Hill CreateTM is a new, self-service website that allows you to quickly and easily create custom course materials by drawing upon McGraw-Hill's compre-

hensive, cross-disciplinary content and other third party resources. Creating your own custom

book is easy. You, as an instructor, can: third party resources. Creating your own custom book is easy. You, as an instructor, can:

- Select, then arrange the content in a way that makes the most sense for your course.
- Combine material from different sources and even upload your own content.
- Choose the best format for your students—print or eBook.
- Edit and update your course materials as often as you'd like.
- Receive your PDF review copy in minutes or a print review copy in just a few days.

Begin creating now at www.mcgrawhillcreate.com.

Connect/LearnSmart Packaging Options:

Connect with LearnSmart 1 Semester Access Card: 0077640349 Connect Plus with LearnSmart 1 Semester Access Card: 0077640357

McGraw-Hill Customer Experience Contact Information

At McGraw-Hill, we understand that getting the most from new technology can be challenging. That's why our services don't stop after you purchase our products. You can e-mail our Product Specialists 24 hours a day to get product training online. Or you can search our knowledge bank of Frequently Asked Questions on our support website. For Customer Support, call **800-331-5094**, or visit www.mhhe.com/support. One of our Customer Experience Team members will be able to assist you in a timely fashion.

ASSURANCE OF LEARNING READY



Many educational institutions today are focused on the notion of *assurance of learning*, an important element of some accreditation standards. *Operations Management* is designed specifically to support your assurance of learning initiatives with a simple, yet powerful, solution.

Each test bank question for *Operations Management* maps to a specific chapter learning outcome/objective listed in the text. You can use our test bank software, EZ Test and EZ Test Online, or Connect Operations Management to easily query for learning outcomes/objectives that directly relate to the learning objectives for your course. You can then use the reporting features of EZ Test to aggregate student results in similar fashion, making the collection and presentation of assurance of learning data simple and easy.

AACSB STATEMENT



McGraw-Hill Education is a proud corporate member of AACSB International. Understanding the importance and value of AACSB accreditation, *Operations Management* recognizes the curricula guidelines detailed in the AACSB standards for business accreditation by connecting selected questions in the test bank to the six general knowledge and skill areas in the AACSB's Assessment of Learning Standards.

The statements contained in *Operations Management* are provided only as a guide for the users of this textbook. The AACSB leaves content coverage and assessment within the purview of individual schools, the mission of the school, and the faculty. While *Operations Management* and the teaching package make no claim of any specific AACSB qualification or evaluation, we have within the test bank labeled questions according to the six general knowledge and skill areas.

Note to Students

The material in this text is part of the core knowledge in your education. Consequently, you will derive considerable benefit from your study of operations management, *regardless* of your major. Practically speaking, operations is a course in *management*.

This book describes principles and concepts of operations management. You should be aware that many of these principles and concepts are applicable to other aspects of your professional and personal life. You can expect the benefits of your study of operations management to serve you in those other areas as well.

Some students approach this course with apprehension, and perhaps even some negative feelings. It may be that they have heard that the course contains a certain amount of quantitative material that they feel uncomfortable with, or that the subject matter is dreary, or that the course is about "factory management." This is unfortunate, because the subject matter of this book is interesting and vital for all business students. While it is true that some of the material is quantitative, numerous examples, solved problems, and answers at the back of the book will help you with the quantitative material. As for "factory management," there is material on manufacturing as well as on services. Manufacturing is important, and something that you should know about for a number of reasons. Look around you. Most of the "things" you see were manufactured: cars, trucks, planes, clothing, shoes, computers, books, pens and pencils, desks, and cell phones. And these are just the tip of the iceberg. So it makes sense to know something about how these things are produced. Beyond all that is the fact that manufacturing is largely responsible for the high standard of living people have in industrialized countries.

After reading each chapter or supplement in the text, attending related classroom lectures, and completing assigned questions and problems, you should be able to do each of the following:

- 1. *Identify the key features* of that material.
- 2. Define and use terminology.
- 3. Solve typical problems.

- 4. *Recognize applications* of the concepts and techniques covered.
- 5. *Discuss the subject matter* in some depth, including its relevance, managerial considerations, and advantages and limitations.

You will encounter a number of chapter supplements. Check with your instructor to determine whether to study them.

This book places an emphasis on problem solving. There are many examples throughout the text illustrating solutions. In addition, at the end of most chapters and supplements you will find a group of solved problems. The examples within the chapter itself serve to illustrate concepts and techniques. Too much detail at those points would be counterproductive. Yet, later on, when you begin to solve the end-of-chapter problems, you will find the solved problems quite helpful. Moreover, those solved problems usually illustrate more and different details than the problems within the chapter.

I suggest the following approach to increase your chances of getting a good grade in the course:

- 1. Look over the chapter outline and learning objectives.
- 2. Read the chapter summary, and then skim the chapter.
- 3. Read the chapter and take notes.
- 4. Look over and try to answer the discussion and review questions.
- Solve the problems, referring to the solved problems and chapter examples as needed.
- 6. Take the quizzes on the text's website.

Note that the answers to many problems are given at the end of the book. Try to solve each problem before turning to the answer. Remember—tests don't come with answers.

An Online Learning Center (www.mhhe.com/stevenson12e) is also available, containing many of the same study tools found in the text.

And here is one final thought: Homework is on the Highway to Happiness! Enjoy the journey!

W.J.S.

Chapter-by-Chapter Revisions for the Twelfth Edition

All Chapters

Major sections within each chapter are numbered for easy reference.

Learning objectives are positioned with related content within each chapter.

Many minor changes have been made to improve clarity and understanding.

The Bibliography & Additional Reading sections have been updated/revised.

Most Chapters

Learning Objectives have been revised to incorporate new content. Questions have been added to some readings that did not have questions.

Additional Changes

Chapter 1: Updated product examples to make them more current; changed the sequence of some content; updated the reading on why manufacturing matters; added operations management job descriptions; added new readings on analytics and agility; and added a format to guide problem solving.

Chapter 2: Added examples of Balanced Scorecard factors; added new reading on productivity advantage; and added the USPS sustainability scorecard to the USPS reading

Chapter 3: Added a simpler example to illustrate seasonal computations; revised Discussion and Review question 4; revised problems 2, 5, and 23; renumbered problems 8-18; added new problem 13.

Chapter 4: Added a reading; added several Discussion and Review Questions; and updated Problem 1.

Chapter 5: Added formula (and renumbered the formulas); added a new example; added a new Solved Problem; added a new Critical Thinking Exercise; and added five new problems.

Chapter 6: Modified the introduction to process selection and the figure that relates volume and variety to process type; added content on RFID tags; added a reading and deleted two readings; added material on restaurant and hospital layouts and a reading on the hospital room of the future; and added a Critical Thinking Exercise.

Chapter 7: Changed the sequence of topics slightly to improve the flow; shortened the chapter by deleting a few lists

and a table; add a solved problems and three new problems; and provided additional guidance in the use of several formulas.

Chapter 8: Added content on automation; added a reading and deleted several readings; and moved the Clicks or Bricks reading to the supply chain chapter.

Chapter 8S. This supplement has been moved to the Online Learning Center.

Chapter 9: Rearranged the sequence of some topics to improve the flow; shortened the chapter; Deleted several readings; and added material on Six Sigma.

Chapter 10: Modified several diagrams to improve understanding; added a Critical Thinking Exercise; and modified the formula summary table to make it easier to select the appropriate formula.

Chapter 10S: This supplement has been moved to the Online Learning Center.

Chapter 11: Added more explanation of aggregation; added three new problems and renumbered some problems; and added an excel screenshot.

Chapter 12: Revised the introduction completely; added detail to the starting tree diagram; added new material on ERP, including a new figure; added a setup guide for developing an MRP plan; added a new solved problem and a new problem; and deleted the last part of problem 9.

Chapter 13: Revised the chapter opening material; updated Example 3; added more explanation of the EPQ model; and added a new problem 1 and revised problems 2, 11, 27 and 28.

Chapter 14: Added a description of the characteristics of lean systems; added benefits and risks of lean systems; deleted a reading; added a reading; and added more material on value stream mapping.

Chapter 15: Added new sections on risk and resiliency, shortening the supply chain, and small businesses; added a new reading; added material on ERP and the supply chain; added some material on CPFR and SCORE; and added the Clicks and Bricks reading from chapter 8.

Chapter 16: Added some excel screen shots for clarity.

Chapter 17: Revised the description of project cycle and definition of terms; added a new Solved Problem; revised problems so they can be solved using either AOA or AON.

Chapter 18: Deleted readings on hotels and waiting at stop lights; added some starter problems.

Brief Contents

| Preface | vii | | | | | | |
|-------------|-----------|---|--|--|--|--|--|
| | 1 | Introduction to Operations Management 2 | | | | | |
| | 2 | Competitiveness, Strategy, and Productivity 40 | | | | | |
| | 3 | Forecasting 74 | | | | | |
| | 4 | Product and Service Design 134 | | | | | |
| | | SUPPLEMENT TO CHAPTER 4: Reliability 171 | | | | | |
| | 5 | Strategic Capacity Planning for Products and Services 184 | | | | | |
| | | SUPPLEMENT TO CHAPTER 5: Decision Theory 216 | | | | | |
| | 6 | Process Selection and Facility Layout 236 | | | | | |
| | 7 | Work Design and Measurement 288 | | | | | |
| | | SUPPLEMENT TO CHAPTER 7: Learning Curves 325 | | | | | |
| | 8 | Location Planning and Analysis 336 | | | | | |
| | 9 | Management of Quality 366 | | | | | |
| | 10 | | | | | | |
| | 11 | Aggregate Planning and Master Scheduling 456 | | | | | |
| | 12 | MRP and ERP 494 | | | | | |
| | 13 | Inventory Management 546 | | | | | |
| | 14 | JIT and Lean Operations 604 | | | | | |
| | | SUPPLEMENT TO CHAPTER 14: Maintenance 640 | | | | | |
| | 15 | Supply Chain Management 648 | | | | | |
| | 16 | Scheduling 688 | | | | | |
| | 17 | Project Management 730 | | | | | |
| | 18 | Management of Waiting Lines 782 | | | | | |
| | 19 | Linear Programming 822 | | | | | |
| Annendix A | Δ· Δnswer | s to Selected Problems 854 | | | | | |
| Appendix I | | | | | | | |
| | | g with the Normal Distribution 872 | | | | | |
| Photo Cred | dits 877 | | | | | | |
| Company I | Index 8 | 78 | | | | | |
| Subject Inc | dex 880 | | | | | | |

Contents

| | face vii | Reading: | | | | |
|---|--|---|--|--|--|--|
| 1 | Introduction to Operations | AMAZON Tops in Customer Service 45 | | | | |
| | Management 2 | Operations Strategy 51 | | | | |
| | Introduction 3 | Reading: | | | | |
| | Production of Goods Versus Providing Services 7 | Productivity Gains Curb Inflation 53 | | | | |
| | Why Learn About Operations Management? 9 | Implications of Organization Strategy for Operations Management 54 | | | | |
| | Career Opportunities and Professional Societies 11 | | | | | |
| | Process Management 12 | Transforming Strategy into Action: The Balanced | | | | |
| | The Scope of Operations Management 14 | Scorecard 54 | | | | |
| | Reading: | Productivity 56 Readings: | | | | |
| | Why Manufacturing Matters 17 | | | | | |
| | Operations Management and Decision Making 17 | Why Productivity Matters 59 Dutch Tomato Growers' Productivity | | | | |
| | Reading: | | | | | |
| | Analytics 20 | Advantage 60 | | | | |
| | The Historical Evolution of Operations | Productivity Improvement 62 Summary 62 Key Points 62 Key Terms 63 Solved Problems 63 Discussion and Review Questions 64 | | | | |
| | Management 21 | | | | | |
| | Operations Today 24 | | | | | |
| | Reading: | | | | | |
| | Agility Creates a Competitive Edge 26 | Taking Stock 64 | | | | |
| | Key Issues for Today's Business Operations 27 | Critical Thinking Exercises 65 Problems 65 Cases: An American Tragedy: How a Good Company | | | | |
| | Readings: | | | | | |
| | Universities Embrace Sustainability 28 | | | | | |
| | Diet and the Environment: Vegetarian vs. | Died 66 | | | | |
| | Nonvegetarian 29 Summary 36 | Home-Style Cookies 67 | | | | |
| | Key Points 36 | Hazel Revisited 69 | | | | |
| | Key Terms 36 Discussion and Review Questions 36 | "Your Garden Gloves" 69 | | | | |
| | Taking Stock 37 | Operations Tour: | | | | |
| | Critical Thinking Exercises 37 | The U.S. Postal Service 70 | | | | |
| | Case: Hazel 37 | Selected Bibliography and Further Readings 73 | | | | |
| | Selected Bibliography and Further Readings 38 | Forecasting 74 | | | | |
| | Problem-Solving Guide 38 | Introduction 75 | | | | |
| 2 | Competitiveness, Strategy, | Features Common to All Forecasts 77 | | | | |
| _ | and Productivity 40 | Elements of a Good Forecast 78 | | | | |
| | Introduction 41 | Forecasting and the Supply Chain 78 | | | | |
| | Competitiveness 42 | Steps in the Forecasting Process 79 | | | | |
| | Mission And Strategies 44 | Forecast Accuracy 79 | | | | |
| | - | | | | | |

Contents **XXIX**

| Reading: | Readings: | | |
|--|---|--|--|
| High Forecasts Can Be Bad News 80 | Best Buy Wants Your Junk 145 | | |
| Approaches to Forecasting 82 | Kraft Foods' Recipe for Sustainability 146 | | |
| Qualitative Forecasts 82 | Xerox Diverts 2 Billion Pounds of Waste from | | |
| Forecasts Based on Time-Series Data 84 | Landfills through Green Initiatives 147 | | |
| Associative Forecasting Techniques 100 | Recycle City: Maria's Market 148 | | |
| Monitoring Forecast Error 106 | Other Design Considerations 149 | | |
| Choosing a Forecasting Technique 110 | Reading: | | |
| Using Forecast Information 112 | Lego A/S in the Pink 151 | | |
| Computer Software in Forecasting 112 | Phases in Product Design and Development 159 | | |
| Reading: | Designing for Production 160 | | |
| Gazing at the Crystal Ball 113 | Service Design 162 | | |
| Summary 114 Key Points 115 | Reading: The Challenges of Managing Services 166 | | |
| Key Terms 117 | Operations Strategy 167 | | |
| Solved Problems 117 Discussion and Review Questions 123 | Summary 167 | | |
| Taking Stock 124 | Key Points 168 Key Terms 168 | | |
| Critical Thinking Exercises 124 | Discussion and Review Questions 168 | | |
| Problems 124 Cases: | Taking Stock 169 Critical Thinking Exercises 169 | | |
| M&L Manufacturing 132 | Problems 169 | | |
| Highline Financial Services, Ltd. 133 | Operations Tour: | | |
| Selected Bibliography and Further Readings 133 | High Acres Landfill 170 | | |
| | Selected Bibliography and Further Readings 170 | | |
| Product and Service Design 134 | SUPPLEMENT TO CHAPTER 4: Reliability 171 | | |
| Introduction 136 5 | Strategic Capacity Planning for Products | | |
| Readings: | and Services 184 | | |
| Design as a Business Strategy 136 | Introduction 185 | | |
| Product Redesign, Not Offshoring, Holds Cost | Reading: | | |
| Advantage for U.S. Manufacturers 137 | Excess Capacity Can Be Bad News! 186 | | |
| Dutch Boy Brushes Up Its Paints 138 | Capacity Decisions Are Strategic 187 | | |
| Idea Generation 139 | Defining and Measuring Capacity 188 | | |
| Reading: | Determinants of Effective Capacity 189 | | |
| Vlasic on a Roll with Huge Pickle Slices 140 | Strategy Formulation 191 | | |
| Legal and Ethical Considerations 141 | Forecasting Capacity Requirements 192 | | |
| Human Factors 142 | Additional Challenges of Planning Service | | |
| Cultural Factors 143 | Capacity 194 | | |
| Global Product and Service Design 143 Reading: | Do it In-House or Outsource It? 195 | | |
| Do You Want Pickled Beets with That? 143 | Developing Capacity Strategies 196 Reading: | | |
| Environmental Factors: Sustainability 144 | My Compliments to the Chef, er, Buyer 196 | | |
| , | | | |

7

| Constraint Management 201 | Methods Analysis 299 |
|---|---|
| Evaluating Alternatives 201 | Motion Study 303 |
| Operations Strategy 207 | Work Measurement 305 |
| Summary 207 | Operations Strategy 316 |
| Key Points 208 Key Terms 208 | Summary 317 |
| Solved Problems 208 | Key Points 317 Key Terms 318 |
| Discussion and Review Questions 211 Taking Stock 211 | Solved Problems 319 |
| Critical Thinking Exercises 211 | Discussion and Review Questions 319 Taking Stock 320 |
| Problems 212 | Critical Thinking Exercise 320 |
| Case: | Problems 320 |
| Outsourcing of Hospital Services 215 Selected Bibliography and Further Readings 215 | Case: |
| | Making Hotplates 323 |
| SUPPLEMENT TO CHAPTER 5: Decision Theory 216 | Selected Bibliography and Further Readings 324 |
| | SUPPLEMENT TO CHAPTER 7: Learning Curves 325 |
| Process Selection and Facility Layout 236 | |
| Introduction 237 | Location Planning and Analysis 336 |
| Process Selection 238 | The Need for Location Decisions 337 |
| Technology 244 | The Nature of Location Decisions 338 |
| Reading: | Global Locations 340 |
| Foxconn Shifts Its Focus to Automation 246 | General Procedure for Making Location |
| Process Strategy 249 | Decisions 342 |
| Strategic Resource Organization: Facilities | Identifying a Country, Region, Community, and Site 343 |
| Layout 250 | Reading: |
| Reading: | Innovative MCI Unit Finds Culture Shock in |
| A Safe Hospital Room of the Future 260 | Colorado Springs 344 |
| Designing Product Layouts: Line Balancing 262 | Service and Retail Locations 351 |
| Reading: | Reading: |
| BMW's Strategy: Flexibility 270 | Site Selection Grows Up: Improved Tech Tools Make the Process Faster, Better 352 |
| Designing Process Layouts 271 Summary 275 | Evaluating Location Alternatives 353 |
| Key Points 276 | Summary 358 |
| Key Terms 276 | Key Points 358 |
| Solved Problems 276 Discussion and Review Questions 280 | Key Terms 359 Solved Problems 359 |
| Taking Stock 280 | Discussion and Review Questions 360 |
| Critical Thinking Exercises 280 Problems 281 | Taking Stock 360 |
| Selected Bibliography and Further Readings 287 | Critical Thinking Exercises 361 Problems 361 |
| | Case: |
| Work Design and Measurement 288 | Hello, Walmart? 364 |
| Introduction 289 | Selected Bibliography and Further Readings 364 |
| Job Design 289 | |
| | |
| Quality of Work Life 294 | Management of Quality 366 |
| 0 | Management of Quality 366 Introduction 367 |

Contents **XXXI**

| | Reading: | | Statistical Process Control 417 | |
|----|---|----|---|-----|
| | Whatever Happened to Quality? 368 | | Process Capability 435 | |
| | The Foundations of Modern Quality Management: The Gurus 369 | | Operations Strategy 440 Reading: | |
| | Insights on Quality Management 372 | | Bar Codes Might Cut Drug Errors in Hospitals | 441 |
| | Readings: | | Summary 441 | |
| | The Sounds of Quality 374 | | Key Points 441 | |
| | Hyundai: Kissing Clunkers Goodbye 378 | | Key Terms 441 Solved Problems 443 | |
| | Quality Awards 380 | | Discussion and Review Questions 447 | |
| | Reading: | | Taking Stock 448 Critical Thinking Exercises 448 | |
| | Rework and Morale 380 | | Problems 448 | |
| | Quality Certification 381 | | Cases: | |
| | Quality and the Supply Chain 383 | | Toys, Inc. 454 | |
| | Total Quality Management 384 | | Tiger Tools 454 | |
| | • | | Selected Bibliography and Further Readings 455 | |
| | Reading: Improving Quality and Reducing Risk in | 11 | Aggregate Planning and Master | |
| | Offshoring 384 | | Scheduling 456 | |
| | Problem Solving and Process Improvement 388 | | Introduction 458 | |
| | Reading: | | Reading: | |
| | What Keeps Six Sigma Practitioners Up at | | Duplicate Orders Can Lead to Excess Capacity | 462 |
| | Night? 391 | | Basic Strategies for Meeting Uneven Demand | 465 |
| | Quality Tools 392 | | Techniques for Aggregate Planning 468 | |
| | Reading: | | Aggregate Planning in Services 475 | |
| | Benchmarking Corporate Web Sites of Fortune 500 | | Disaggregating the Aggregate Plan 477 | |
| | Companies 400 | | Master Scheduling 477 | |
| | Operations Strategy 400 | | The Master Scheduling Process 478 | |
| | Summary 400 | | Summary 483 | |
| | Key Points 401 Key Terms 401 | | Key Points 483 Key Terms 484 | |
| | Solved Problem 401 | | Solved Problems 484 | |
| | Discussion and Review Questions 402 | | Discussion and Review Questions 487 Taking Stock 487 | |
| | Taking Stock 403 Critical Thinking Exercises 403 | | Critical Thinking Exercise 487 | |
| | Problems 403 | | Problems 487 | |
| | Cases: | | Case: | |
| | Chick-n-Gravy Dinner Line 405 | | Eight Glasses a Day (EGAD) 492 Selected Bibliography and Further Readings 492 | |
| | Tip Top Markets 406 | | colocida Bibliography and Faranci Hodalinge 102 | |
| | Selected Bibliography and Further Readings 408 | 12 | MRP and ERP 494 | |
| | | | Introduction 495 | |
| 10 | Quality Control 410 | | An Overview of MRP 495 | |
| | Introduction 411 | | MRP Inputs 496 | |
| | Inspection 412 | | MRP Processing 500 | |
| | Reading: | | MRP Outputs 507 | |
| | In the Chips at Jays 415 | | Other Considerations 508 | |

XXXII Contents

MRP in Services 510 Cases: Benefits and Requirements of MRP 510 UPD Manufacturing 596 MRP II 511 Harvey Industries 596 Capacity Requirements Planning 513 Grill Rite 598 ERP 516 Farmers Restaurant 599 **Operations Tours: Readings:** The ABCs of ERP 518 Bruegger's Bagel Bakery 600 The Top 10 ERP Mistakes 522 PSC, Inc. 601 Selected Bibliography and Further Readings 603 Operations Strategy 524 Summarv 524 Key Points 524 **14** JIT and Lean Operations Key Terms 525 Solved Problems 525 Introduction 606 Discussion and Review Questions 534 Reading: Taking Stock 534 Toyota Recalls 608 Critical Thinking Exercises 535 Problems 535 Supporting Goals 609 Cases: Building Blocks 610 Promotional Novelties 540 **Readings:** DMD Enterprises 541 General Mills Turns to NASCAR to Reduce **Operations Tour:** Changeover Time 612 Stickley Furniture 541 "People" Firms Boost Profits, Study Shows 617 Selected Bibliography and Further Readings 544 Lean Tools 627 Transitioning to a Lean System 629 **13** Inventory Management 546 Reading: Nearby Suppliers Match Ford's Mix 629 Introduction 547 Lean Services 630 The Nature and Importance of Inventories 548 Reading: Requirements for Effective Inventory To Build a Better Hospital, Virginia Mason Takes Management 551 Lessons from Toyota Plants 632 Reading: JIT II 633 Radio Frequency Identification (RFID) Tags 553 Operations Strategy 633 Inventory Ordering Policies 557 Summary 634 How Much to Order: Economic Order Quantity Key Points 635 Models 557 Kev Terms 635 Solved Problems 635 Reorder Point Ordering Discussion and Review Questions 636 How Much to Order: Fixed-Order-Interval Model Taking Stock 636 Critical Thinking Exercises 636 The Single-Period Model 576 Problems 636 Operations Strategy 581 Case: Summary 581 Level Operations 637 Key Points 581 Key Terms 582 **Operations Tour:** Solved Problems 583 Boeina 638 Discussion and Review Questions 588 Taking Stock 588 Selected Bibliography and Further Readings 639 Critical Thinking Exercises 588 Problems 589 **SUPPLEMENT TO CHAPTER 14: Maintenance** 640

Contents xxxiii

Cases: **15** Supply Chain Management 648 Master Tag 685 Introduction 649 B&L Inc. 686 Reading: Selected Bibliography and Further Readings 687 Veggie Tales 652 Trends in Supply Chain Management 653 **16** Scheduling 688 Reading: At 3M, a Long Road Became a Shorter Road Scheduling Operations Global Supply Chains 656 Scheduling in Low-Volume Systems 693 ERP and Supply Chain Management 656 Scheduling Services 711 Ethics and the Supply Chain 657 **Readings:** Servicing Passenger Planes 713 Small Businesses 657 Summary 716 Management Responsibilities Key Points 716 Procurement 660 Key Terms 716 Solved Problems 716 E-Business 663 Discussion and Review Questions 721 Readings: Taking Stock 721 Critical Thinking Exercises 721 IBM's Supply Chain Social Responsibility 663 Problems 722 Desperately Seeking E-Fulfillment 665 Case: E-Procurement at IBM 666 Hi-Ho, Yo-Yo, Inc. 728 Supplier Management 667 Selected Bibliography and Further Readings 728 Reading: NestléUSA and Ocean Spray Form Strategic **17** Project Management 730 Operations Alliance 669 Introduction 732 Inventory Management Project Life Cycle 732 Order Fulfillment 671 Behavioral Aspects of Project Management 733 Logistics 672 **Operations Tour:** Project Managers Have Never Been More Wegmans' Shipping System 673 Critical 737 Readings: Work Breakdown Structure 739 Springdale Farm 675 Planning and Scheduling with Gantt Charts 739 RFID Tags: Keeping the Shelves Stocked 675 PERT and CPM 740 Active RFID vs. Passive RFID 676 **Deterministic Time Estimates** 743 Rise of the 3PL 677 A Computing Algorithm 744 Creating An Effective Supply Chain 678 Probabilistic Time Estimates 751 Reading: Determining Path Probabilities 754 Clicks or Bricks, or Both? 679 Simulation 756 Strategy 683 Budget Control 757 Summary 683 Time—Cost Trade-Offs: Crashing 757 Key Points 684 Advantages of Using PERT and Potential Sources Key Terms 684 Discussion and Review Questions of Error 760 Taking Stock 684 Critical Chain Project Management 761 Critical Thinking Exercises 685 Other Topics in Project Management 761 Problems 685

XXXIV Contents

| Project Management Software 762 Risk Management 763 Summary 764 Key Points 765 Key Terms 765 Solved Problems 765 Discussion and Review Questions 772 Taking Stock 772 Critical Thinking Exercises 772 Problems 772 Cases: | Taking Stock 815 Critical Thinking Exercises 815 Problems 816 Case: Big Bank 819 Readings: Stopped at a Light? Why Not Read This, You May Have Time 819 Selected Bibliography and Further Readings 821 |
|---|---|
| The Case of the Mexican Crazy Quilt 779 Time, Please 781 Selected Bibliography and Further Readings 781 | 19 Linear Programming 822 Introduction 823 Linear Programming Models 824 Craphical Linear Programming 826 |
| Why is There Waiting? 784 Managerial Implications of Waiting Lines 785 Goal of Waiting-Line Management 785 Reading: New Yorkers do not Like Waiting in Line 785 Characteristics of Waiting Lines 786 Measures of Waiting-Line Performance 790 Queuing Models: Infinite-Source 790 Queuing Model: Finite-Source 805 Constraint Management 810 The Psychology of Waiting 811 Readings: | Graphical Linear Programming 826 The Simplex Method 838 Computer Solutions 838 Sensitivity Analysis 841 Summary 844 Key Points 844 Key Terms 844 Solved Problems 844 Discussion and Review Questions 847 Problems 847 Cases: Son, Ltd. 851 Custom Cabinets, Inc. 852 Selected Bibliography and Further Readings 853 |
| David H. Maister on the Psychology of Waiting 811 | Appendix A Answers to Selected Problems 854 |
| Managing Waiting Lines at Disney World 812 | Appendix B Tables 867 |
| Operations Strategy 812 Summary 812 Key Points 813 Key Terms 813 Solved Problems 813 Discussion and Review Questions 815 | Appendix C Working with the Normal Distribution 872 Photo Credits 877 Company Index 878 Subject Index 880 |